

#### Standard Color Options\*\*



\*\* Colors are approximate and are for visual purposes only.

# **STRONGHOLD SH3016 Series**

STRONGHOLD® Cases from Gemstar® offer MIL-STD durability and airtight protection for high-value cargo. Featuring rotationally-molded double walls and thick corners STRONGHOLD is the choice for rugged, versatile and dependable protection.

#### **Standard Features**

- Rotationally molded, double-walled durability
- IP67 rated; watertight, airtight and dust-proof with automatic pressure relief valve
- Meets or exceeds MIL-STD 810F and meets military LLRC standards\*
- Recessed, heavy-duty black stainless steel hardware
- Field serviceable hardware
- Spring-loaded handles
- Tongue & groove construction with gasket
- Interlocking, stackable design
- Choice of 10 standard colors
- Guaranteed Performance\*
- \* See website for guarantee details, complete certifications and test procedures.

#### Standard Models

- SH3016-0505
- SH3016-0514
- SH3016-1505
- SH3016-1514

#### **Standard and Custom Options**

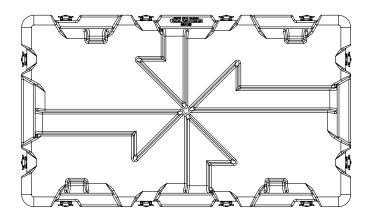
 Offering a robust selection of custom features, colors, and sizes. For more information visit
 Gemstarmfg.com, or contact your local
 Distributor or Sales Manager.





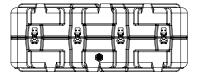


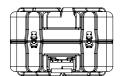
## **SH3016-0505** Top Profile



# MODEL NUMBER KEY SH30 16-05 05 Length Lid Width Base Model numbers refer to interior dimensions

### SH3016-0505 Side and End Profile





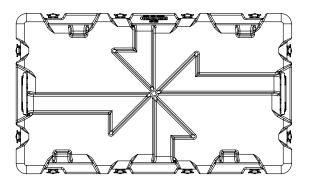
Nominal INT Dimension	30.2"L x 16.2"W x 11.1"D 767L x 411W x 281D mm
Base Depth	5.8" 147 mm
Lid Depth	5.3" 134 mm
Nominal EXT Dimension	33.5"L x 19.5"W x 12.9"D 850L x 495W x 327D mm
Approx. Weight	25.2 lbs 11.5 kg
Features	<ul><li>Removable lid</li><li>Stainless steel handles (2)</li><li>PRV</li></ul>





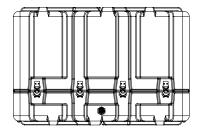


### **SH3016-0514** Top Profile



# MODEL NUMBER KEY SH30 16-05 14 Length Lid Width Base Model numbers refer to interior dimensions

### SH3016-0514 Side and End Profile





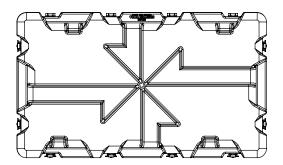
Nominal INT Dimension	30.2"L x 16.2"W x 20.6"D 767L x 411W x 522D mm
Base Depth	5.8" 147 mm
Lid Depth	14.8" 375 mm
Nominal EXT Dimension	33.5"L x 19.5"W x 22.4"D 850L x 495W x 568D mm
Approx. Weight	31.7 lbs 14.4 kg
Features	<ul><li>Removable lid</li><li>Stainless steel handles (4)</li><li>PRV</li></ul>





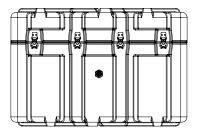


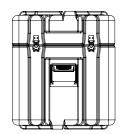
## **SH3016-1505** Top Profile





### SH3016-1505 Side and End Profile





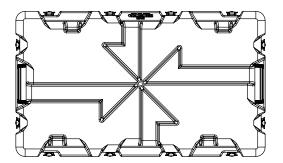
Nominal INT Dimension	30.2"L x 16.2"W x 20.6"D 767L x 411W x 522D mm
Base Depth	15.3" 388 mm
Lid Depth	5.3" 134 mm
Nominal EXT Dimension	33.5"L x 19.5"W x 22.4"D 850L x 495W x 568D mm
Approx. Weight	31.2 lbs 14.2 kg
Features	Hinged lid     Textured plastic handles (2)     PRV





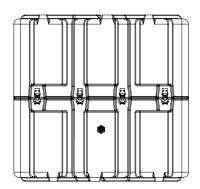


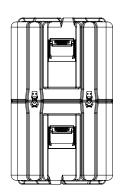
### **SH3016-1514** Top Profile



# MODEL NUMBER KEY SH30 16-15 14 Length Lid Width Base Model numbers refer to interior dimensions

### SH3016-1514 Side and End Profile





Nominal INT Dimension	30.2"L x 16.2"W x 30.1"D 767L x 411W x 763D mm
Base Depth	15.3" 388 mm
Lid Depth	14.8" 375 mm
Nominal EXT Dimension	33.5"L x 19.5"W x 31.9"D 850L x 495W x 810D mm
Approx. Weight	42.7 lbs 19.4 kg
Features	<ul><li>Removable lid</li><li>Textured plastic handles (4)</li><li>PRV</li></ul>



